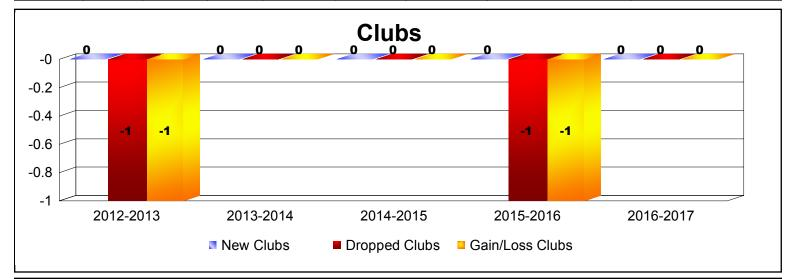
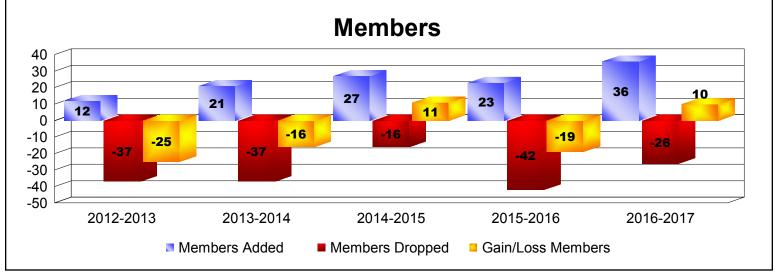
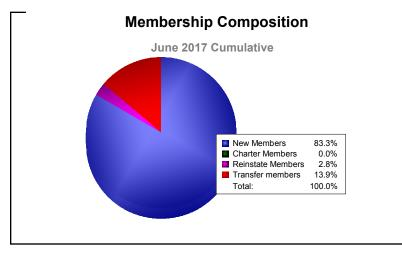
District 19 F IDAHO

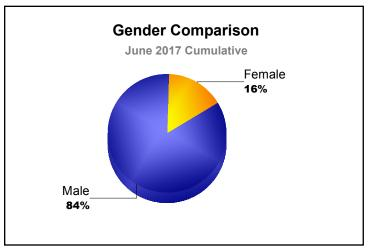
As of June 2017 Cumulative

Year	New Clubs	Dropped Clubs	Gain/ Loss Clubs	New Members	Charter Members	Reinstate Members	Transfer Members	Total Member Added	Total Members Dropped	Gain/ Loss Members
2012-2013	0	-1	-1	11	0	1	0	12	-37	-25
2013-2014	0	0	0	20	0	0	1	21	-37	-16
2014-2015	0	0	0	25	0	0	2	27	-16	11
2015-2016	0	-1	-1	22	0	0	1	23	-42	-19
2016-2017	0	0	0	30	0	1	5	36	-26	10
Average	0	0	0	22	0	0	2	24	-32	-8



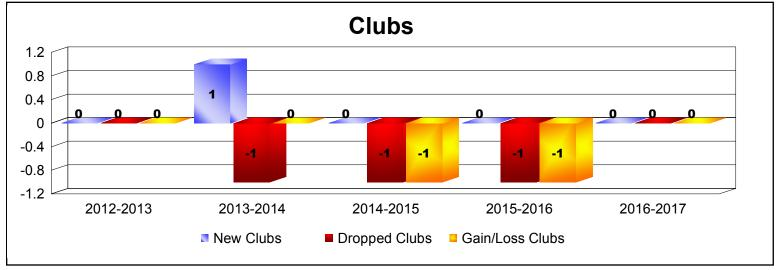


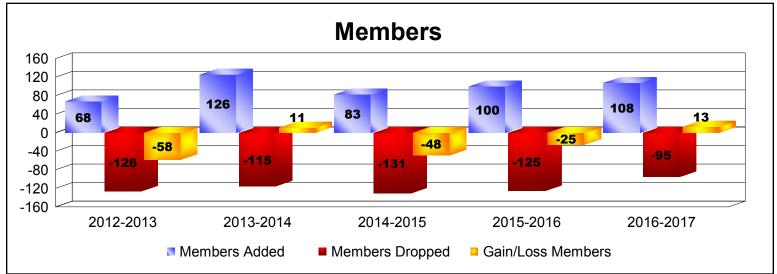


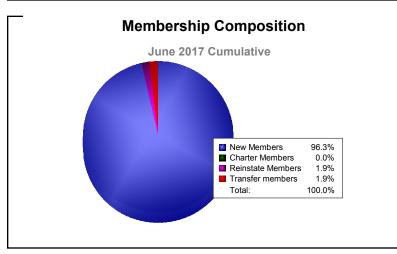


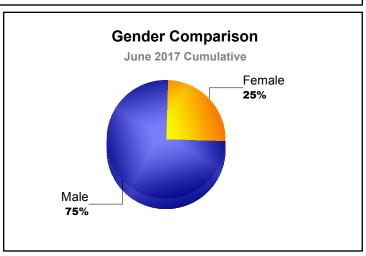
MBR0065 Page 1 of 2 7/21/2017 12:48:30PM

Year	New Clubs	Dropped Clubs	Gain/ Loss Clubs	New Members	Charter Members	Reinstate Members	Transfer Members	Total Member Added	Total Members Dropped	Gain/ Loss Members
2012-2013	0	0	0	65	0	1	2	68	-126	-58
2013-2014	1	-1	0	102	22	1	1	126	-115	11
2014-2015	0	-1	-1	73	0	5	5	83	-131	-48
2015-2016	0	-1	-1	85	1	12	2	100	-125	-25
2016-2017	0	0	0	104	0	2	2	108	-95	13
Average	0	-1	0	86	5	4	2	97	-118	-21









MBR0065 Page 2 of 2 7/21/2017 12:48:30PM